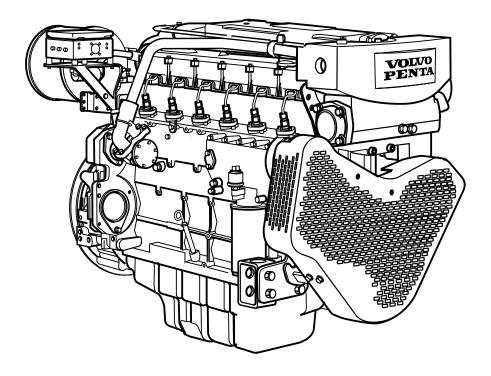
D7A TA

7.15 litre, in-line 6 cylinder - Variable engine speed

130, 148, 153 and 174 kW IMO NOx Tier II and CCNR2



D7A TA is a reliable, type-approved, marine diesel engine. It's designed by Volvo Penta to power a wide range of marine auxiliary applications.

The rigid in-line 6 cylinder block has a high-pressure injection system with single injection pump and six-hole injection nozzles that operate under high pressure. In combination with the turbo and charge-air-cooler, the engine has high torque, low fuel consumption and low emission levels. The robust design, including a stable engine block and over-sized crank-shaft bearings provide smooth operation and low noise.

Typical applications:

- Pumps
- Cranes
- Hydraulic power packs
- Air compressors
- High-pressure water systems
- Fire-fighting equipment
- Nitrogen pumps
- Dry bulk handling

The compact, space saving design makes for easy installation and easily accessible service points.

- Rigid and robust design
- · Fuel-efficient and low emission levels
- Responsive
- · Low weight, noise and vibrations
- Type-approved
- Classifiable by all major societies
- · Compact installation and easy to service

The engine can be equipped with a wide range of optional equipment and is available with a Heat Exchanger (HE) or Keel Cooled (KC) cooling system. The engine and equipment can be covered with the Extended Coverage which prolongs the standard warranty up to five years - or the corresponding number of running hours.



D7A TA

Technical data

General

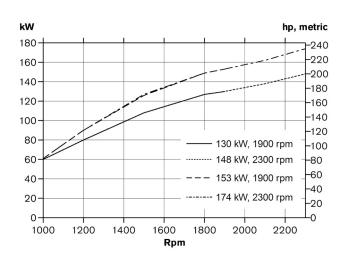
Engine designation	D7A TA
Displacement, litre (in³)	7.15 (436)
Configuration and number of cylinders	in-line 6
Method of operation	4-stroke, direct-injected, turbocharged diesel engine with charge air cooler
Bore/stroke, mm (in.)	108/130 (4.25/5.12)
Compression ratio	17.6
Dry weight bobtail HE 1), kg (lb)	760 (1676)
Dry weight bobtail KC 2), kg (lb)	740 (1631)
Flywheel housing/SAE size	10"/11,.5"/SAE2, 10"/11,.5"/SAE3, 14"/SAE1

Performance, fuel & emissions

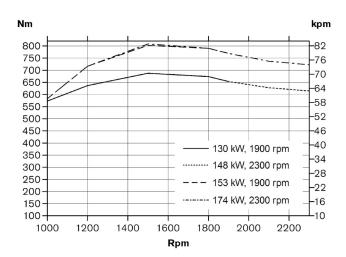
Rating ³⁾	1	1	2	2	
Engine speed, rpm	1900	2300	1900	2300	
Crankshaft power, kW (hp)	130 (177)	148 (201)	153 (208)	174 (237)	
Max. torque, Nm (lbf.ft) @ 1500 rpm 4)	687 (507)	687 (507)	802 (592)	809 (596)	
Spec. fuel consumpt. at 100% load:					
g/kWh (lb/hph) @ 1200 rpm	218 (0.353)	218 (0.353)	220 (0.356)	222 (0.36)	
g/kWh (lb/hph) @ 1500 rpm	211(0.342)	211 (0.342)	211 (0.342)	212 (0.343)	
g/kWh (lb/hph) @ 1800rpm	211 (0,342)	211 (0.342)	211 (0.342)	210 (0.34)	
g/kWh (lb/hph) @ 1900 rpm	213 (0.345)	213 (0.345)	213 (0.345)	212 (0.343)	
g/kWh (lb/hph) @ 2300rpm		229 (0.371)		226 (0.366)	
Emission compliance	IMO NOx Tier II	IMO NOx Tier II	IMO NOx Tier II	IMO NOx Tier II	
	CCNR2	CCNR2	CCNR2	CCNR2	
Recommended fuel to conform to	ASTM-D975 1-D and 2-D, EN 590 or JIS KK 2204				

Technical data according to ISO 3046 Fuel Stop Power and ISO 8665. Fuel with a lower calorific value of 42700 kJ/kg and density of 840 g/liter at 15 °C (60 °F). Merchant fuel may differ from this specification which will influence engine power output and fuel consumption.

Power at crankshaft



Torque at crankshaft



 $^{^{\}rm 1)}\,{\rm Heat}\,{\rm Exchanger}$ cooled system (HE), $^{\rm 2)}\,{\rm Keel}$ Cooled system (KC)

³⁾ Rating 1: Heavy Duty Commercial operation. Rating 2: Medium Duty Commercial operation.

⁴⁾ Measured at crankshaft.

D7A TA

Technical description

Engine and block

- Cylinder block, head and flywheel housing made of cast iron
- · Belt guard
- Nitrocarburized transmission gears
- · Press-hardened crankshaft
- · Forged aluminum pistons
- Cylinder liners of wet type

Lubrication system

- · Oil filler in valve cover
- Oil sump made of cast iron
- Manual oil drain pump
- · Rotary lubrication oil pump
- · Freshwater-cooled oil cooler
- Full flow oil filters of spin-on type
- · Closed crankcase ventilation system

Fuel system

- Fuel feed pump
- · Fine fuel filter of spin-on type
- Unit pumps
- Six-hole injectors
- · Mechanical governor with smoke limiter
- Fuel stopping solenoid 24V

Heat Exchanger cooled system (HE)

- For seawater- and central-cooled engines
- V-belt-driven freshwater pump
- · Gear-driven seawater pump
- Engine-mounted tubular heat exchanger with integrated expansion tank

Keel cooled system (KC)

- · 2-circuit keel cooling system
- Gear-driven pump (LT circuit)
- Belt-driven pump (HT circuit)
- · Engine-mounted expansion tank (HT circuit)

Electrical system

- 2-pole 24V electrical system, 24V/55A alternator, 24V 4kW starter
- · Senders and switches:

Tachometer

Lubrication oil pressure Cooling-water temperature Cooling-water level

 Rubber-suspended electrical terminal box with semi-automatic fuses and plug-in connection

Optional equipment

Engine

· Flexible suspension for engine.

Lubrication system

- · Shallow oil sump
- · Twin oil filters, for remote mounting

Fuel system

- Hand pump
- Jacketed fuel pipes
- · Single fuel/water separating pre filter
- · Twin fuel filters, for remote mounting

Exhaust system

- · Exhaust elbow, wet
- Exhaust elbow, dry, with integrated flexible compensator
- · Silencer, dry

Cooling system

- Engine-mounted tubular heat exchanger with integrated expansion tank
- Seawater filter

Electrical system

- 1-pole 12V electrical system, 12V/95A alternator, 12V/3.1kW starter
- 24V/140A alternator
- Engine heater 230V/600W
- Senders:

Charge air pressure Gearbox oil pressure

- Cable harness in different lengths
- Various instrument panels

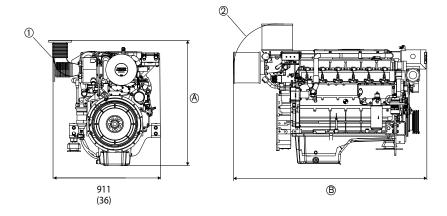
Power transmission

- · PTO crankshaft front end, type stub shaft
- · Hydraulic pump fro steering and other duties

Dimensions

Not for installation, mm (in.)

Engine with HE (illustrated) & KC



- (A) HE 1192 (47) KC 1199 (47)
- ① HE: 90° or straight (option), KC: 90°.
- (B) HE 1290 (51) KC 1114 (44)
- 2 Adjustable position.

Volvo Penta is part of the Volvo Group, the world's leading manufacturer of trucks, buses, construction equipment and diesel engines. Volvo Penta has approximately 4,000 dealers in some 130 countries.

For further information, please contact your local Volvo Penta dealer or visit www.volvopenta.com.

PENTA

AB Volvo Penta

SE-405 08 Göteborg, Sweden

VOLV